

Our most popular door styles

For the full range visit our door designer... door-designer.co.uk/safeguard



Why SafeGuard?

SafeGuard composite doors are one of the UK's leading brands of residential doors, manufactured and assembled using only the best of components, you can rest assured these hand built doors are amongst the best available.

Exceptional Durability

High impact resistant glass reinforced polyester (GRP) skin that will maintain its pristine appearance.

Stunning Aesthetics

The woodgrain finish was developed from oak tree grain. You'll also find the same woodgrain effect and moulding design on the slim glazing cassette, giving a seamless and authentic finish.

Low Maintenance

Everything about our GRP composite door is designed to be easy to maintain - simply wipe clean with warm soapy water.

Read about door maintenance on page 50.

Excellent Weatherproofing

With water resistant polymer composite rails, our doors will keep the weather at bay and will stay looking great for longer.

Unparalleled Security

Our GRP composite doors offer enhanced security thanks to its rigid polymer sub-frame, high density insulated core and high impact resistant GRP skin. Rest assured that our doors are tried, tested and trusted, keeping you and your family safe.

See our hardware ranges on page 46 - 49.

Triple Glazed Glass

Our triple glazed, laminated as standard insulated glass units encapsulate the decorative glazing between two panes of clear glass, protecting it and making it easy to keep clean.

Read more about our glass on page 50.

(1)) Superb Sound Insulation

With a weighted noise reduction of 31 decibels it means you can be sure your new door will keep outside noise to a minimum.

See more technical information on page 50.





Alnwick









Alnwick Door in Duck Egg with Trieste Glass



Alnwick Door in Mouse Grey with Kara Green Glass



Alnwick Door in Steel Blue with Aspen Glass

Choose the Alnwick...

The twin top glazing adds sophistication to this already classic design whilst maintaining privacy and that feeling of security. For that ultimate feeling of security why not choose the Alnwick Solid with its six featured panels offering a safe and secure feeling to any home.





Glass



Andorra
Zinc or Brass Caming



Aspen



Edwardian




Glass with Zinc or Brass
Caming. Red/Blue/Green/Grey
- Zinc only.



Lunna



Monza



Palma



Savana



Scotia
Zinc or Brass Camin



Sierra



Trieste



Valentia

Bowes









rey Bowes Door in Ruby Red with Palma Glass



or in Ruby Red Bowes Door in Anthracite with Trieste Glass

Let us inspire you with our selection of Standard and Prestige colours.

Specially chosen for you.

Available on any of our Traditional and Contemporary doors (see pages 44 - 45 for the full colour range).




tage twell



Bowes Door in White with Andorra Glass

Glass



Green/Grey -

Balmoral | Caernarfon | Rochester












Rochester Door in Anthracite with Edwardian Glass Balmoral Door in Red with Andorra Glass



A SafeGuard composite door is more energy efficient than a traditional timber door or a solid timber core composite door fact!

Look out for the A - C indicative energy ratings. Read more on page 5.

Glass



Glass with Zinc or Brass Cam-ing. Red/Blue/

Zinc or Brass

Colours shown should be used for guidance only as the limitations in the printing process may mean that colours vary from those illustrated

Edinburgh











Edinburgh Door in Ruby Red with Kara Grey Glass



Edinburgh Door in Chartwell with Lunna Glass

ULTION**

All SafeGuard composite doors are fitted with a top quality multipoint locking system as standard and have been tested under stringent independent conditions against 'intruder attack'.

Read more on page 48 - 49!

Safe and Secure







Edinburgh Door in Sable with Sierra Glass

Glass



Andorra
Zinc or Brass Caming.



Aspen



Edwardian



Kara
Glass with Zinc or Brass Caming. Red/
Blue/Green/Grey - Zinc only.




Lunna



Monza



Palma



Savana



Scotia Zinc or Brass Caming.



Sierra



Trieste



Valentia

Leeds









Leeds Door in Signal Violet with Valentia Glass



Leeds Door in Chartwell with Scotia Brass Glass



Leeds Door in Distant Blue with Aspen Glass

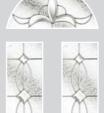
19% More

thermally efficient than a 48mm solid timber core composite door.

17% More

thermally efficient than a 44mm traditional timber panelled door.

Glass



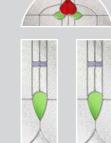
Andorra







Aspen



Edwardian

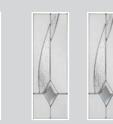












Monza



Palma



Savana



Scotia



Sierra



Trieste



Valentia

Conwy







light in your home.

are completely safe for use around children.








Conwy Door in White with Mini Blind

Glass



Andorra Zinc or Brass Caming.



An enclosed mini-blind is the

Aspen



Edwardian



Glass with Zinc or Brass Caming. Red/Blue/Green/ Grey - Zinc only.



Lunna



Monza





Savana




Scotia Zinc or Brass Caming.



Sierra



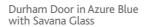
Trieste



Valentia









Durham Door in Colza Yellow with Sierra Glass Durham Door in Signal Violet with Scotia Glass

Visit our door designer to configure your perfect door style...

door-designer.co.uk/safeguard





Durham Door in Mouse Grey with Kara Blue Glass

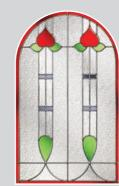
Glass



Andorra



Aspen



Edwardian







Monza





Sierra



Trieste



Valentia

Colours shown should be used for guidance only as the limitations in the printing process may mean that colours vary from those illustrated

Pembroke







Hardware

manufactured to the

highest of standards.

View the range on pages 46 - 49



Pembroke Door in Green Mist with Aspen Glass

Pembroke Door in Ruby Red with Kara Brass Glass



Pembroke Door in Green with Palma Glass

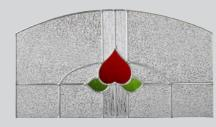


Pembroke Door in Light Gray with Monza Glass

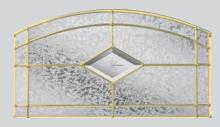
Glass



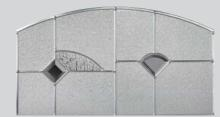
Aspen




Edwardian



Kara Brass Caming.



Monza



Palma

Glass Collection



The ultimate finishing touch for your door...



12 stunning styles of glazing



Triple glazed



The encapsulated decorative pane means the design stays looking beautiful for longer



Easy to maintain, no bevels or cames to clean




6.8mm Laminated glass for extra security



Andorra Brass or Zinc



Aspen



Edwardian



Kara Brass, Zinc or Zinc colours



Lunna



Monza



Palma

Trieste



Savana



Valentia



Scotia Brass or Zinc



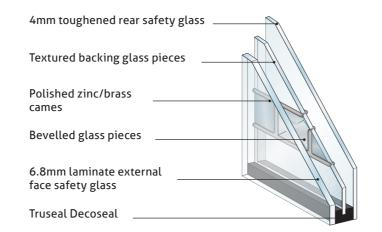
Sierra



Glass Construction

Features and benefits:

- Decorative triple glazing
- Protected from dust and weathering, easy to clean and stays looking good for longer
- Tested and CE marked
- 6.8mm glass laminated as standard on triple glazing



Elder











Elder Door in Chartwell with Scotia Brass Glass

Elder Door in Anthracite with Monza Glass

Exclusively decorative glass range designed to enhance your door

The decorative glass design is encapsulated between two clear panes, one laminated and one toughened. Not only does this strengthen the panel, it also protects it from dust, making it exceptionally easy to clean.

Glass



Andorra Zinc or Brass Caming.

Palma



Aspen

Savana



Edwardian



Kara Glass with Zinc or Brass Caming. Red/Blue/Green/ Grey - Zinc only.



Lunna





Scotia Zinc or Brass Caming.



Sierra



Trieste



Holly









Holly Door in Distant Blue with Lunna Glass

Holly Door in Mouse Grey with Edwardian Glass

All SafeGuard doors offer high quality protection for your home... As well as beauty that's much more than skin

deep. The richly grained finish is extremely durable, with a look and feel of traditional timber door – but requires only minimal maintenance.



Holly Door in Chartwell with Savana Glass

Glass







Palma




Aspen




Edwardian



Lunna



Monza





Savana



Kara Glass with Zinc or Brass

Caming. Red/Blue/Green/ Grey - Zinc only.





Valentia

Scotia Zinc or Brass Caming. Sierra Trieste

Colours shown should be used for guidance only as the limitations in the printing process may mean that colours vary from those illustrated.

Beech











Beech Door in Ruby Red with Sierra Glass

Beech Door in Leaf Green with Andorra Zinc Glass

Beech Door in Light Grey with Trieste Glass

For the ultimate finishing touch choose from one of our extensive

decorative glass ranges

From traditional to modern styles, the choice is vast. We offer triple glazed units for high performance heat and sound insulation.



Beech Door in Steel Blue with Aspen Glass

Glass



Andorra
Zinc or Brass Caming.

Palma



Aspen

Scotia

Zinc or Brass Caming.



Kara
Glass with Zinc or Brass
Caming. Red/Blue/Green/Grey
- Zinc only.





Sierra



Trieste

Lunna

Colours shown should be used for guidance only as the limitations in the printing process may mean that colours vary from those illustrated.

Stable Doors











Haydock Door in Red with Lunna Glass



Epsom Door in Chartwell with Trieste Glass



Kempton Door in Mouse Grey with Valentia Glass

Designed to give a traditional look to a high-performance GRP door product.

SafeGuard stable doors look great as either a front or rear entrance and will give you plenty of ventilation when needed.

For more glass options, see page 24 - 29



City Collection

Our City Collection doors are an eagerly anticipated addition to our already popular contemporary range.

Five on-trend grooved door styles that are sure to make a statement on your home.

Featured is the Rome door in Anthracite Grey, with Stainless hardware.

To bespoke your design visit our door designer... door-designer.co.uk/safeguard





City Collection

These modern doors will flood light into your home and give your house a fantastic kerb appeal. The glazing can be located centrally, or to the left or right the choice is yours.

Shown Left is the Milan door, in Mouse Grey with Radiant glass, and Stainless hardware.

More configurations available online... door-designer.co.uk/safeguard

33

Configurations





Configurations







Athens Door in Red Violet



Rome Door in Traffic Grey A

Vienna Door in Sable With Aspen glass

Somerton

has five glazing apertures that form a curve around the handle side of the door.

door style, with Glacier glass in Anthracite Grey. Featuring

Flush doors: Somerton | Curved glass

To bespoke your design visit our door designer... door-designer.co.uk/safeguard





Morton

door-designer.co.uk/safeguard









Breeze















Lunna

Sierra



Andorra



Aspen

Monza



Trieste

Configurations



Somerton

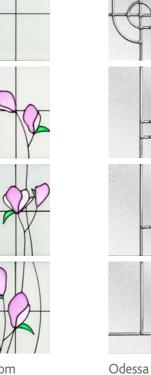
Configurations Arundel Morton Dunster

Didcot

Stroud

Burton









Sierra



Trieste

35

Aspen

Monza

Eye

Sleek and minimal this door design, creates a lasting statement. Available in three configurations.

The Eye door is shown here in Signal Violet, with Canvas glazing and stainless hardware.

Flush doors Wark | Central glass Eye | Hinge aligned Peil | Handle aligned

To bespoke your design visit our door designer... door-designer.co.uk/safeguard





Skipton


A modern design that creates lots of personality. Plus choose from the statement glass to make it your own.

This Skipton door is shown with Eclipse glass, in Mouse Grey. featuring Brass hardware.

Flush doors: Skipton | Central glass

Planked doors: Banbury | Central glass

To bespoke your design visit our door designer... door-designer.co.uk/safeguard





${\bf Configurations}$








Configurations







Orford

A great door design that lends itself to any type of property.

Available on a flush or planked

The Orford door is shown here with Kara Clear glass in Azure Blue and stainless hardware.

Flush doors:


Orford | Central glass Barnard | Hinge aligned Lincoln | Handle aligned

Planked doors:

Painswick | Central glass Dursley | Hinge aligned Kemble | Handle aligned

To bespoke your design visit our door designer... door-designer.co.uk/safeguard





Etal

A three panelled style to let in just the right amount of natural light but also provide privacy with a decorative glass design.

Chartwell, with Valentia glass and stainless hardware.

Flush doors: Etal | Central glass

our door designer... door-designer.co.uk/safeguard






Glass with Zinc or Brass Caming. Red/Blue/ Green/Grey - Zinc only.



Savana









Configurations



Painswick



Kemble



Barnard



Dursley

Configurations







Andorra Zinc or Brass Caming.



Aspen

Sierra



Kara Glass with Zinc or Brass Caming. Red/Blue/Green/ Grey - Zinc only.



Trieste







Valentia

39

Zinc or Brass Caming.

Astley

A great door design that lends itself to any type of property.


Featured right is our Astley door style in Ultramarine Blue with Nevis glass and stainless hardware.

Flush doors:

Astley | Central glass
Pickering | Hinge aligned
Rufus | Handle aligned

To bespoke your design visit our door designer... door-designer.co.uk/safeguard





Solid Doors

A solid door provides perfect privacy and security for your home. Choose a bespoke colour to make it your own. Plus, our solid doors are highly energy efficient - it's one of the best choices you can make.


Willow door in Sable with stainless hardware.

To bespoke your design visit our door designer... door-designer.co.uk/safeguard









Matrix



Nevis





Andorra





Kara Blue



Sierra



Trieste

Configurations

















Balmoral Solid

Alnwick Solid

Sherbourne Solid

Willow

Appleby

Double Doors

SafeGuard double doors make a grand entrance. Or alternatively they will give you just the functionality you desire form a set of French doors.

SafeGuard double doors are available in a variety of styles and colours and can help to give your home an incredibly regal feeling.

- These doors are one of the most popular features of any home
- Enjoy the added living and entertaining space, combines the indoors and outdoors
- Instantly adds value to your home
- Increases the natural light and ventilation
- Innovation that gives you all the benefits of the GRP composite door with a large glazing area too!

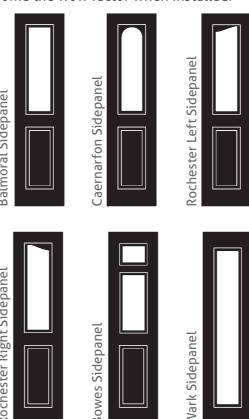


For the full colour range see page 45



Sidelights

SafeGuard side panels have been designed to perfectly replicate the adjacent door and give your home the wow factor when installed.





Obscure Glass

We have various obscure glass options available, please ask your installer for more information.













Prestige Colour Range



RAL 7044 Silk Grey



RAL 9001 Cream



RAL 5002 Ultramarine Blue



BS 08 B 17 Honey Beige



RAL 7035 Light Grey



RAL 5023 Distant Blue



RAL 5024 Pastel Blue



BS 04 B 21 Sable



RAL 7042 Traffic Grey A



RAL 5009 Azure Blue



BS 16 C 33 Duck Egg



NEW! BS 454 Pale Roundel Red



RAL 7005 Mouse Grey



NEW! BS 12 B 17 Green Mist



RAL 3003 Ruby Red



RAL 3020 Traffic Red



RAL 7021 Black Grey



RAL 6002 Leaf Green



RAL 4007 Purple Violet



RAL 3005 Wine Red



NEW! SafeGuard Black Brown



RAL 1021 Colza Yellow



RAL 5011 Steel Blue



RAL 4008 Signal Violet

Standard and stained options



Black





Blue










Rosewood*







Colours shown should be used for guidance only as the limitations in the printing process may mean that colours vary from those illustrated.

Hardware

No door is complete without some stunning hardware to finish it off. Our hardware is manufactured to internationally recognised standards. so you can be sure that every product is perfect, from how the hardware feels in your hand through to its functionality and finish.







We don't compromise on quality - each piece of hardware is engineered for enhanced strength and durability, whatever your style preference.

Surface Finishes





Hardex

Gold







Hardex Graphite



Black







Classic

Classic design for the modern home. Not overly fussy or fancy, our classic range offers neat, timeless style to suit any type of home.



Heritage

Complementary styling for any period home. Ideal for big oak doors, heritage buildings and old cottages.









More than just Matching

At SafeGuard, we give the smallest details our full attention to ensure we deliver a perfect product on every door and window.

- **Prohesion Testing** - Accelerated real world testing; Salt spray, cooling, heating & respraying
- Hardex Finish -Invisible skin that creates unmatchable resilience
- Crafted Furniture - Engineered for enhanced strength and durability

ULTION ** STAYS

When the Ultion lock detects an attack, it goes into

Double Lockdown Mode™

A hidden attack lock secures the mechanism.


Double

Anti-Snap protection

The intruder needs to snap Ultion twice before he see's the core.

Attack locks
Lock still works from

inside after an attack



2 Part

Plug design
With molybdenum stronger for longer.

20

Drill Defences 8 hardened steel rods and 2 plates in both ends.

25%

Denser than iron

The molybdenum core that houses the attack pins.

BURGLAR-PROOF YOUR DOORS

75% of intruders go through the door





39% get through the door by forcing the lock



How locks are forced



Lock Drilling

9/10
of forced locks
are snapped

Lock Bumping





Lock Snapping Lock Picking



3 Stars The highest TS007 test rating.

Protects for longer

The close keyway wipes debris off the key to stop jamming and lockouts.

1 Sold Secure Diamond The standard most 3 star locks can't achieve.



Thicker key

Increased pick protection

0

Magnets

Magnetised keys carry metal filings from other keys and coins into the lock.

Every body approves.



Approved by locksmiths

Few locks survive the test designed with the Master Locksmith Association and carried out by locksmiths.





Approved by the Police

The official UK Police flagship initiative combining the principles of 'designing out crime' with physical security.





Approved by British Standards

Kitemark is the standard of excellence recognised around the world. Ultion is accredited with the highest 3 star rating.



£1000

If an intruder burgles your home by snapping Ultion, we'll pay you £1000

ACTIVATE FOR FREE www.ultion.co.uk

Prevent keys being copied without your permission

ULTION KEY CONTROL

49





A SafeGuard GRP composite door has a wealth of facts and figures that prove its quality. The door:

- Reduces outdoor noise by an average of 31dB
- Achieves Global Warming Potential (GWP) score of less than 5
- Achieves Ozone Depletion Potential (ODP) score of zero
- The door leaf and glazing system are major components when part of a door set and have a proven ability to
 achieve PAS24:2016, industry's enhanced security standard, a prerequisite in attaining certification to Secured by
 Design a police initiative to protect against unlawful intrusion

Everything about a SafeGuard GRP composite door has been designed to enhance your home for years to come.



Care and Maintenance

To keep your door clean, prolong the life of the surface finish and protect your warranty, we recommend you wash it regularly using warm soapy water (washing up liquid is ideal) and a soft, lint-free cloth. If you live in a coastal area, in a heavily industrialised area or near a main road, you may need to clean your door more frequently.

It is important that you DO NOT use any of the following on your door:

- Abrasive cleaners or scouring pads
- Any type of bleach or solvent (e.g. white spirit, methylated spirit, cellulose thinners, acetone or nail varnish remover)
- Any type of adhesives or tack for providing temporary protection or fixing of seasonal or other decorations etc.
- High pressure or steam cleaners

Door Construction

Every SafeGuard GRP composite door is manufactured to the highest of standards to ensure it is strong, durable and secure. We have sold over four million doors to date, evidence of the quality and exacting specification we demand.

The door has a perimeter sub-frame of a solid, water-resistant polymer material, which is reinforced with Laminated Veneered Lumber (LVL). A thermoset GRP skin is bonded to this sub-frame and the core of the door is then filled with high density, 100% CFC-free polyurethane foam. Water resistant polymer composite rails protect the core from damage or water absorption and the high impact resistant thermoset GRP skin keeps your door looking great for longer!

The door's core is what makes it so thermally efficient and so good at reducing sound. In fact, it is the most thermally efficient door on the market, increasing your home's energy efficiency and saving you money on your energy bills.



All information in this publication is provided for guidance only and is given in good faith. SafeGuard reserve the right to alter specifications without prior notice. All images are for illustration purposes only. Safeguard have a policy of continuous improvement and reserve the right to change specification and designs at any time without notice. Please check with your installer prior to ordering to confirm availability of your specification requirements. SafeGuard Composite Door Collection Brochure Jan 2020. Copyright © Distinction Doors 2020.