







# I SUPERIOR I Internal

stylish and maintenance free




OAKLEY

HIGHLAND

one

OAKLEY OAKLEY **GRETNA - Harris** - Solid - Glazed Gretna & Gretna Centre - Two stunning additions to the internal door range. TIC P Ę R GRETNA - Finlay HIGHLAND HIGHLAND - Solid - Sandblast vertical lines 4 3 6 4 GRETNA CENTRE - Lea OAKLEY DOOR SIZES HIGHLAND DOOR SIZES GRETNA CENTRE - Ceres Height - min: 1830mm max: 2070mm Height - min: 1830mm max: 2070mm

# The Internal UPVc Collection



GRETNA - Clear







GRETNA - Solid

GRETNA DOOR SIZES

Height - min: 1830mm max: 2070mm

**GRETNA CENTRE** 


two



three

ALEXANDER







LOMOND - Diamonds A variation on the Thistle allowing additional light.



LOMOND - Solid

seven

CAIRNGORM

THISTLE - Alexandria

Height - min: 1880mm max: 2070mm

DOOR SIZES

CAIRNGORM



THISTLE

Width - min: 560mm max: 864mm Height - min: 1880mm max: 2070mm

Width - min: 560mm max: 864mm Height - min: 1880mm max: 2070mm

SELKIRK




# LOMOND

# Width - min: 560mm max: 864mm Height - min: 1880mm max: 2070mm





# The Internal UPVc Collection













CLASSIC 1 FRENCH DOORS - Sandblast Mackintosh





CLASSIC 1 - Sandblast Mackintosh

CLASSIC 1 - Sandblast Starburst



CLASSIC 1 - Galaxy

CLASSIC 1 - Georgian Lead

CLASSIC 1 - Obsure Glass CLASSIC 1 - Bespoke Glass

CLASSIC 1 - Fusion (Blue)

# CLASSIC DOOR SIZES

Height - min: 1830mm max: 2060mm











CLASSIC 1 - Rennie Mackintosh

# The Internal UPVc Collection







GRAINGER 2 -Sandblast Beaumont

One of our new range of contemporary sandblasted glass designs.

GRAINGER 2 - Campsie



GRAINGER 2 - Black Fusion



GRAINGER 2 - Decra Resin 2



GRAINGER 2 - Fusion 2 Blue Also available in Green, Red and Black.



GRAINGER 2 - Sandblast Bo'ness



GRAINGER 2 - Sandblast Mackintosh

GRAINGER 2 - Sandblast Border

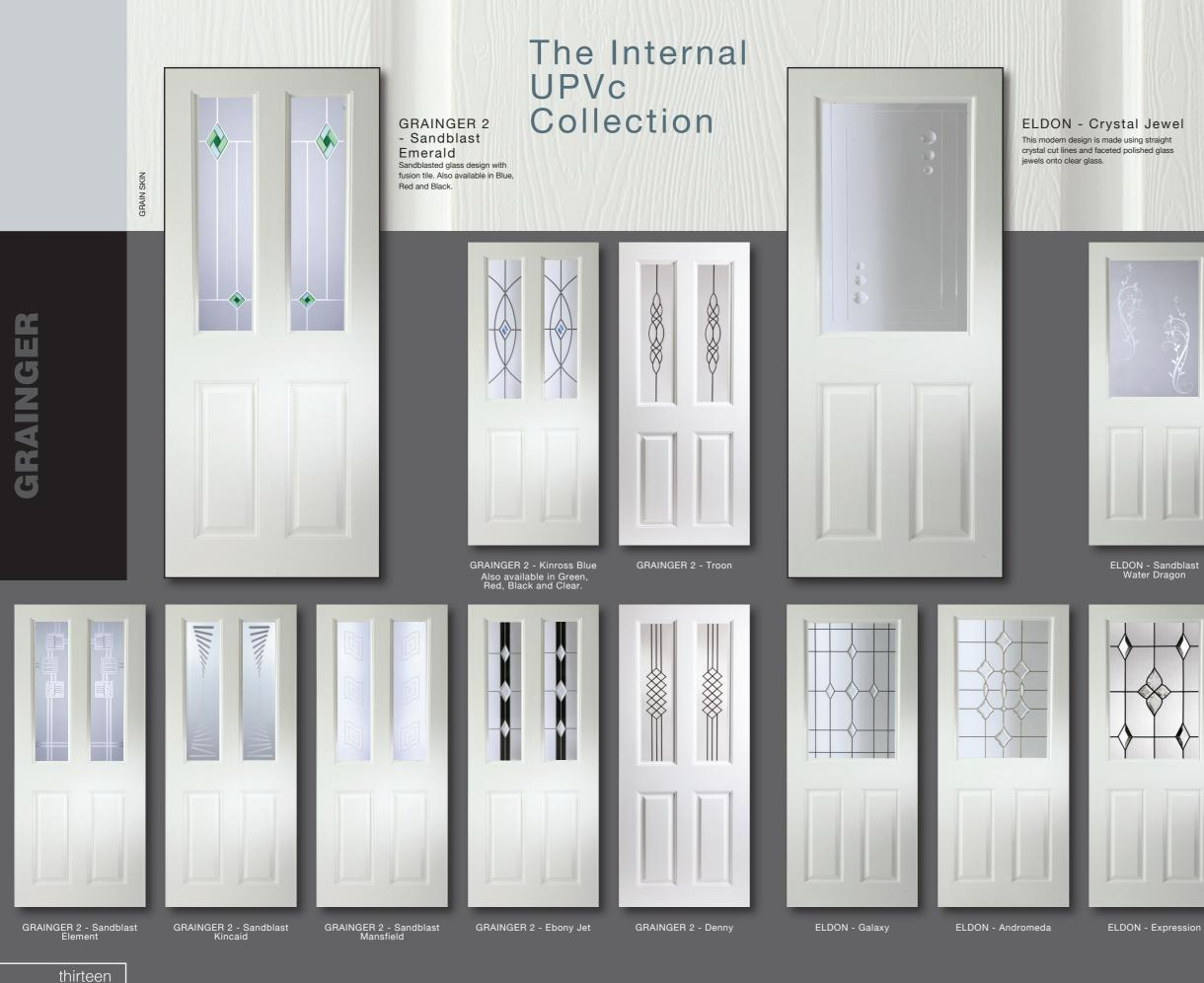
GRAINGER 2 - Victoriana

# eleven GRAINGER DOOR SIZES

Height - min: 1855mm max: 2060mm



twelve



# GRAINGER DOOR SIZES

Height - min: 1855mm max: 2060mm

Sandblast designs predominately opaque, can be reversed.

ELDON DOOR SIZES Height - min: 1855mm max: 2060mm

SKIN **GRAIN** 







ELDON - Sandblast Radial




ELDON



ELDON - Decra Fusion 1

# fourteen



# WASHINGTON DOOR SIZES

Height - min: 1855mm max: 2060mm



CONTEMPORARY



CONTEMPORARY - Leven



CONTEMPORARY - Dunoon

# CONTEMPORARY DOOR SIZES

Height - min: 1220mm max: 2070mm

sixteen



ARCHED TOP

seventeen

# The Internal UPVc Collection ARCHED TOP -

A combination of coloured fusion tiles, traditional antique leadwork and sandblast effect, combine to create this stunning design.

Montrose



ARCHED TOP - Solid



ARCHED TOP - Sandblast Floral Brocade





ARCHED TOP - Sandblast Lotus







Carluke

ELIZABETHAN SQUARE TOP - Solid (Solid also available in Elizabethan World)



ELIZABETHAN CURVE TOP - Georgian Lead

# ARCHED TOP DOOR SIZES

Height - min: 1735mm max: 2070mm

# ELIZABETHAN SQUARE TOP -

A modern design using the latest in clear fused patterned tiles along with a sandblast pattern.

TIC SKIN



ELIZABETHAN SQUARE TOP - Mirror Any solid to the outer face with Elizabethan Mirror to the inner.

ELIZABETHAN



ELIZABETHAN CURVE TOP - Carluke

# ELIZABETHAN DOOR SIZES

Height - min: 1830mm max: 2070mm

eighteen



TIC SKIN





nineteen

# WINDSOR DOOR SIZES

Height - min: 1830mm max: 2070mm

# WINDSOR SIDE PANEL SIZES

Height - min: 1830mm max: 2070mm





SWEPT TOP - Brechin A stylish dual glazed door using traditional lead pattern alongside stunning glass bevels.









0

SWEPT TOP - Kinross

WINDSOR - Bi-Fold



TIC SKIN



SWEPT TOP

SWEPT TOP - Solid





SWEPT TOP - Abstract

SWEPT TOP - Bi-Fold

# SWEPT TOP DOOR SIZES

Height - min: 1855mm max: 2070mm

twenty



SKIN LIC

SHAKER

twentytwo


**CHARLOTTE** 



TIC SKIN



104





CHARLOTTE - Fusion 2







STABLE DOOR - Victoriana

SAMANTHA - Solid This simple and attractive door is vailable in solid only.

# SAMANTHA DOOR SIZES

Height - min: 1830mm max: 2070mm

twentythree

CHARLOTTE - Prairie

# CHARLOTTE DOOR SIZES

CHARLOTTE - Fusion 1

Height - min: 1830mm max: 2070mm

Abstract

the internal door collection.

UPVc Collection CHARLOTTE -A new modern addition to

The Internal

TIC SKIN

# SAMANTHA



3" Hinges Heavy duty washer butt style.

Aura

**Yvette** 

D4110DZ

E6010DZ

# Handles

A range of traditional and contemporary handles to complement any home.

Flex

Mimi

B3310D

D4310DB





Hettie



Simone



D2010DA



6

0.

-

. 6











Hinge Strip





Privacy Lock Privacy lock shown in Brass. Mainly used for bathrooms & toilets.





Colours shown may vary from actual colour due to the print/photograpy process. We reserve the right to amend designs without prior notification.

# Q. How are doors manufactured?

A. A 60mm subframe of MDF which allows trimming of up to 25mm per side and an extra high density polystyrene core for insulation giving six times the insulation value of a traditional interior door and improved impact resistance. The doors are finished using a 1mm UPVc plastic coating on either side. The Q. Is a guarantee offered? 35mm sides of the door can either be edgebanded using white A. Yes. A 3-year guarantee is given with internal doors from date of plastic or edgetrimmed by using a central groove in the door manufacture subject to terms and conditions, but please retain invoice. and a capped strip. The edgetrim can be flat or rebated; the rebated one will facilitate the hinge without the need for cutting out. Lock blocks are fitted centrally to both sides of the door, this eliminates potential mis-fitting of latches and other hardware.

# Q. What styles are available?

A. There are currently 23 different styles available.

Q. Is there a choice of colour? A. No.

# Q. What is the maximum and minimum sizes?

A. Doors are manufactured to customers own specifications, bespoke. The max height is 2070mm (81.5in), max width is always be discussed. Different styles of glass can be adapted to fit 864mm (34in), min width size is 450mm (17.75in) depending on door style. In some instances the moulds on the door will determine the size. See specifications shown for individual styles.

# Q. How easy are they to fit?

A. Fitting is the same principle as a traditional wooden door using linear or metric measurements.

# Q. Do you have a choice of door skin covering?

A. There are currently 2 types of skin, the traditional woodgrain effect or a tic skin (impregnated UPVc covering marked to create a grain effect).

## Q. Do you need to paint the doors?

A. No. Doors are maintenance free and require only an occasional to size limitations. wipe down.

Q. Do the joints crack or move over time as traditional doors? A. No. There can be no movement due to the manufacturing process.

Q. Does the door warp?

A. No. This should not be possible.

# Q. I would like a set of French doors?

A. Any of our doors can be used as French doors, whether complementing the hall, conservatory entrance or separating living room from the dining room. We have a unique French door trim which requires no rebating.

# Q. Do you supply handles?

A. Yes. We have options available with chrome or brass handles. We also have latches, hinges, thumb turn locks and star keys available if required.





ŦŦŦ

HARDWARE















Smart Latch

New innovation in latch, which removes the need to notch the edge

Key Escutcheon shown in Chrome.


E60 Escutcheon

Escutcheon









# Q. We would like to use UPVc doors for a wardrobe? A. Doors can be adapted depending on style.

# Q. Can a Loft hatch be manufactured?

A. Yes, cut to size. This will also be insulated to prevent heat loss.

Q. We have an awkward cupboard door, is it possible to supply? A. Yes. Depending on size and style most openings can be accommodated. A matching grained flat panel is a good solution to this problem.

# Q. Is the glass toughened on glazed doors?

A. Yes. All glass used is manufactured to 4mm and toughened to BSEN Standards, stamped with a kite mark.

# Q. Are there any restrictions on glass designs?

A. No. A fully comprehensive range of designs are available as stock as seen in our brochures but individual requirements can several types of doors, the choice is just about unlimited.

# Q. Can we have obscure glass for privacy?

A. Yes. We have many types of glass available to provide various levels of privacy.

# Q. Clear glass or decorative?

A. As all glass is produced in-house, virtually any options are available. By using lead and bevels in different combinations most designs can be created. We have an extensive range of coloured films and we are now producing resin lead work.

## Q. Is it possible to have a Bi-fold door?

A. Yes certainly. Using 4 of the styles currently available, subject

# Q. Can a side panel be matched to the door?


A. Yes. Glazing can be adapted to match most doors.

# Q. Is skirting board or architrave available?

A. We stock a range of PVC coated skirting, architrave, cover boards, window boards and stop latts in different sizes and



# Textured Glass Options



Sycamore™

Arctic™

Stippolyte™

Cotswold™

Bevel designs available on Clear, Stippolyte, Minster and Sandblast only.



All Glass featured in this brochure is toughened as standard.